



TOURNAMENT Scorekeeping Clinic



MEETING DECORUM

PLEASE

- Remain muted unless asked to speak
- Raise your hand and wait to be recognized before asking questions
- If you are going to speak, please mute any background noise sources





Scorekeepers and Pitch Counters
Responsibilities

Tournament Scorekeepers Clinic

From Rule Book

Note: All officials, including all managers, coaches, scorekeepers, umpires, tournament directors, district administrators, etc., should make every effort to prevent a situation that may result in the forfeiture of a game or suspension of tournament privileges. However, failure by any party to prevent such situations shall not affect the validity of a protest.





IMPORTANT NOTES

Scorekeeping important notes

Softball:

• Limit of no more than 5 pitchers in a game is removed for tournament

Juniors and below:

- Continuous batting order, no offensive substitutions allowed
- Track order of "outs" in order to know who the last out was to apply courtesy runners.
- Track pitcher and, for baseball, catchers for defensive positions throughout the game

Seniors:

- No mandatory play requirements
- Special pinch runner is allowed, curtesy runners not allowed
- Designated hitter is allowed
- Players are married to their batting order, substitutes once removed may not reenter

All Divisions:

 Verbal international walk: A player may only be verbally intentionally walked once per game, meaning, once that player has been verbally internally walked, they must be pitched to for the reminder of that game.



LINE UPS

Scorekeeping Important Notes for Line Ups

- Managers may make changes to the line up given to a scorekeeper up until the line-ups are given to plate umpire.
- Once given to plate umpire this is the official line up
- Once official, ALL changes must be given directly to the umpire, umpire communicates to scorekeeper



JUNIORS AND BELOW

Scorekeeping Important Notes for Tracking

Continuous Batting Order Required

- Late Players:
 - Up to the discretion of Manager if will have them play
 - Must be added to bottom of line-up for continuous batting order
 - Must still meet mandatory play requirement of one at bat
- Sick / Injured players
 - Skip player in continuous batting order with no penalties. May reenter the game to the discretion of the Manager/Player.
- Ejected players
 - Skip player in continuous batting order with no penalties.

Curtesy Runners

 Pitcher / Catcher must complete an At Bat mandatory play requirement before curtesy runners may be used.

Little League Official District

SENIORS

Scorekeeping Important Notes for Tracking

9 players in batting order (10 in line up if using designated hitter)

- Designated hitter must be identified at start of game.
- No mandatory play requirements.
- Except for purposes of injury or illness requirements, substitutes once removed may not reenter the game.
- If substitute is coming in during defense, manager must announce where in the batting order that substitute is playing during the defensive change.
- If there are no eligible subs (player has not yet played in the game) to replace an injured/ill player, opposing team selects someone on the bench to substitute.
 - If there are only starters "on the bench" when an injury/illness happens, the starters may come off the bench to replace the injured / ill player.



TEAM RESPONSIBILITY

Pregame

- Know who is going to be in the score booth.
- Person should be prepared to either perform as pitch counter or scorekeeper
- Make sure this person knows they need to be at game site 45 minutes before game.

Game

- Keep fans away from score booth
- Treat those in score booth with respect
- Manager or Coach may ask for pitch count, otherwise interactions should be with Umpire

Post Game

- Coaches handle team and equipment to leave playing site.
- Manager immediately following game, go to score booth to sign pitching affidavit.



SCOREKEPER'S RESPONSIBILITIES

Pregame

- In the score booth 45 minutes before game
- Check Scoreboard Operation
- Note all ineligible pitchers
- 30 minutes before game, get lineups from managers
- Enter information in book
 - Uniform Number
 - Full First Name and Last Name
 - Starting Defense Position

Game

- Record all pitcher changes
- Record all catcher changes (baseball only)
- Record <u>all</u> substitutions (Seniors Only)
- Record all game plays
- Trips to the mound per pitcher/per inning
- Special Pitch Runner (Seniors Only)
- Verbal Intentional Walks, only one per batter
- Last out for courtesy runner availability (Non Senior Only)

Post Game

 Complete book and clearly show final score



SCOREKEPERS

Scorekeepers and other tournament officials are required to take action to avoid a protest.

On the other hand, scorekeepers and other tournament officials are prohibited from providing information to anyone that would give one team an unfair advantage over the other.

As a scorekeeper, it is important that you are familiar with what is protestable and should be mentioned and what is not protestable and should be quietly kept to yourself.



SCOREKEPERS

PROTESTABLE

Mandatory Play Violations
Improper Substitution
Illegal Pitcher
Illegal Catcher
Illegal Player

NOT PROTESTABLE

Judgement Calls
Unannounced Substitution
Batting Out of Turn
Runner not Tagging Up
Runner Leaving Early
Missed Bases

The misapplication of a playing rule is also a protestable offense. However, this is typically outside the purview of the scorekeeper.



SEE SOMETHING / SAY SOMETHING? BATTING OUT OF TURN

Pat is due up to bat now and has met mandatory play. Blake, however, goes into the batter's box. Do you say something?

 If Pat has already met mandatory play of one at bat, scorekeeper may assume that Pat is either sick/injured or team is batting out of turn, in which case <u>Do Not</u> say something.

Pat is due up to bat now and has <u>not</u> met mandatory play. Blake, however, goes into the batter's box. Do you say something?

Do <u>not</u> interrupt the game but immediately let the tournament director that this
player was skipped and has not yet received mandatory play.

SEE SOMETHING / SAY SOMETHING? CURTESY RUNNER (JUNIORS AND BELOW)

Pitcher and/or Catcher has not met mandatory play.

- Has not completed an at bat yet
 - First time up to bat
 - Batted but did not take the batting position with no count (I.e. went into the batter's box with one strike on the count)
 - Batted but was ill/injured while base runner so another player became the runner for them

If there are two outs and the team attempts to give that pitcher and/or catcher a curtesy runner:

Call out to the Umpire and tell them that the player has not met mandatory play.
 Do not allow for the curtesy runner to be entered into the game. Get a tournament director if needed.



NOTATING MANDATORY PLAY JUNIORS AND BELOW

As long as you have a consistent way to quickly see if someone has met mandatory play (and if another scorekeeper has to take over, they can also easily see this), this will help prevent any protests.

Make a notation next to the player's name, can be as simple as a star

OVE	VISHIDA VS	DATE	PLACE	TIME/EAME NO.	OUICK-TALLY		
# PLAYER	P05 1 2 3 4	5 6	7 R	9 AR R H FRI 18 28 38 NR SO BB RP SAC	50		
Pat Smith**	18 28 38 HR 88	IB 28 38 HR BB 18 28 38 HR BB	16 28 36 HR 88 18 28 38 HR 88	18 28 38 HR 88	2 2 2 2 2		
					3 3 3 3 3		
		D. AD. A			5 5 5 5 5		
2 Lee Choi	18 28 38 HR 88 16 28 38 HR 86 18 28 38 HR 88 18 28 38 HR 88	IB 2B 3B HR BB 1B 2B 3B HR BB	18 28 38 HR 88 18 28 38 HR 86	18 28 38 HR BB	7 7 7 7 7		
					9 9 9 9 9		
			ACHAC		10 10 10 10 1		

Can also write it down on the blank lines, etc.



PITCH COUNTER RESPONSIBILITIES

Pregame

- Arrive 45 minutes before game
- Check Scoreboard
 Operation
- Note all ineligible pitchers
- 30 minutes before game, get lineups from managers
- Enter information in pitching affidavit and pitching log
 - Uniform Number
 - Full First Name and Last Name
 - League Age (Baseball)

Game

- Record all pitching changes
- Baseball
 - Record all pitches
 - All Foul Balls count as a pitch
 - Balk on *delivered* pitch, counts as a pitch
 - Illegal pitch counts as a pitch
 - Verbal Intentional Walks, record all "Balls" (i.e. 4 pitches)
 - Only if Umpire calls No Pitch, does a pitch not count

Softball

Log innings pitched

Post Game

- Complete Pitch count affidavit
- Announce to managers to come up and sign pitcher affidavits
- Sign your initials





Pitch Counters

Basics





Softball Pitch Tracking



SCOREKEPERS BOOK

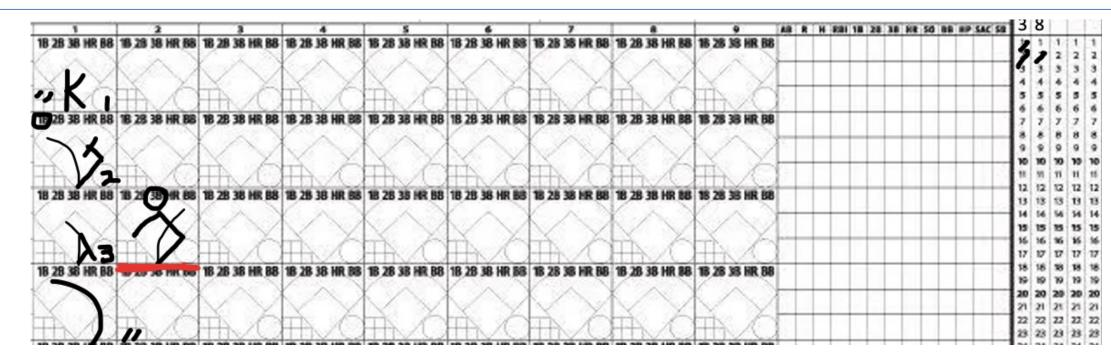
For softball, Scorekeeper and Pitch Counter are the same person.

Logging Pitching Changes Roberta Ruiz Joseph Lee Isaac Choi Jessica Sims Bianca Rock **Blake Jones**

Designate within the book what batter the pitching change happened on.

Draw a line between Players indicating where pitcher entered

Count innings, one column per pitcher, checkbox the inning they pitched







Baseball Pitch Tracking



PITCHING LOG

Pitching Log Baseball, Fill out in pencil

Ineligible to Pitch:					
Players based on days rest for previous games and may not pitch 3 consecutive days.	Juniors/Seniors Only-May pitch in a second game of day if they throw 30 pitches or less in game 1 And league age 13 or				
Catcher for 4 or more innings in a game, may not pitch that calendar day.	greater (12 League Age in Seniors, may only pitch one game a day). All other divisions, only can pitch one game a day.				
Ineligible to Catch: 2					
Pitches 41 or more in a calendar day, may not catch that calendar day.	If catcher for 3 or less innings in a game & pitch 21 (31 for senior) or more in a day, may not catch again that calendar day.				
circle Game 1: Home/Visitor Threshold applies to al					
circle Game 2: Home/Visitor Team Name	Da(4)				

- 1. Fill out all players ineligible to pitch. For second game of day, add players as needed from first game.
- 2. As a pitcher becomes ineligible to catch, may fill out this information. For second game in a day, this should be filled out
- 3. Team Name for tracking those pitchers
- 4. Date of game

Little League Official District

PITCHING LOG

Pitching Log Baseball, Fill out in pencil

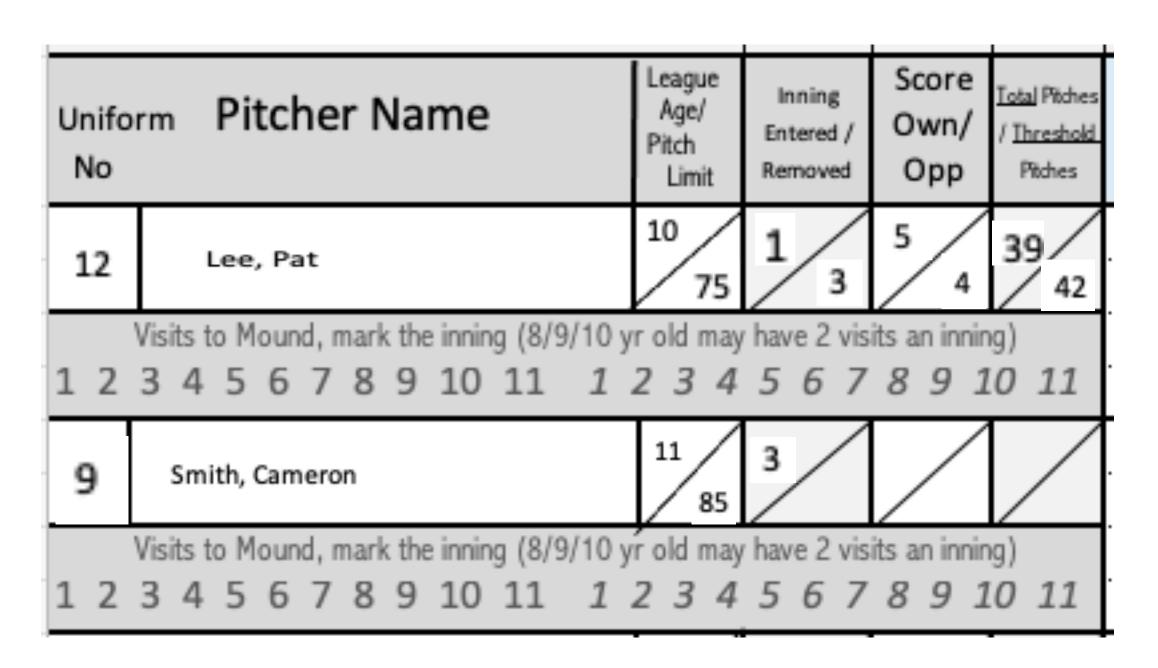
Uniform # Catcher for Inning (Game 1	Inning 1	Inning 2	Inning 3	Inning 4	Innin	g 5	Inning 6	Inning 7	Inning 8	Inning 9	Inning	10 Inni	ng 11	Inning 1	2 Innir	ng 13	Inning	3 14 I	nning 1	.5		
Uniform # Catcher for Inning (Game 2	ng 1	Inning 2	Inning 3	Inning 4	Innin	g 5	Inning 6	Inning 7	Inning 8	Inning 9	Inning	10 Inni	ng 11	Inning 1	2 Innir	ng 13	Inning	3 14 I	nning 1	.5		
Uniform Pitcher Name 2 League Age/Pitch Limit	Inning Entered / Removed	Score Own/ Opp	<u>Iotal</u> Pitches / <u>Ihreshold</u> Pitches	То						65 - days r One ///											Senio	rs
	1 /			1 2	3	4	5 6	7 8	9 10	11 12	13 1							22	23 2	4 25	26	27
				28 29	30	31	32 33	34 35	36 37	38 39	40 4	1 42	43	44 4	46	47	48	49	50 5	1 52	53	54
Visits to Mound, mark the inning (8/9/10 yr old may have 2 visits an inning) 55 56 57 58 59 60 61 62 63 64 65 66 67 68 69 70 71 72 73 74 25 76 77 78 79 80 81																						
1 2 3 4 5 6 7 8 9 10 11 1 2 3 4	5 6 7	8 9 1	0 11	82 83	84	<u>85</u>	86 87	88 89	90 91	92 93	94 9	5 96	97	98 99	100	101	102	103 1	.04 10	5 106	107	108

- 1. Write in Catcher(s) Uniform # each inning.
- 2. Write in starting pitcher uniform number, name, league age, maximum pitches, inning entered to pitch.
 - I. Pitching change:
 - ✓ Pitcher removed, log inning removed, score at that moment, total pitches, threshold pitches (First pitch to the last batter they pitched to)
 - ✓ New Pitcher: pitcher uniform number, name, league age, maximum pitches, inning entered.

Little League Official District

PITCHING LOG

Pitching Log Baseball, Fill out in *Pencil*



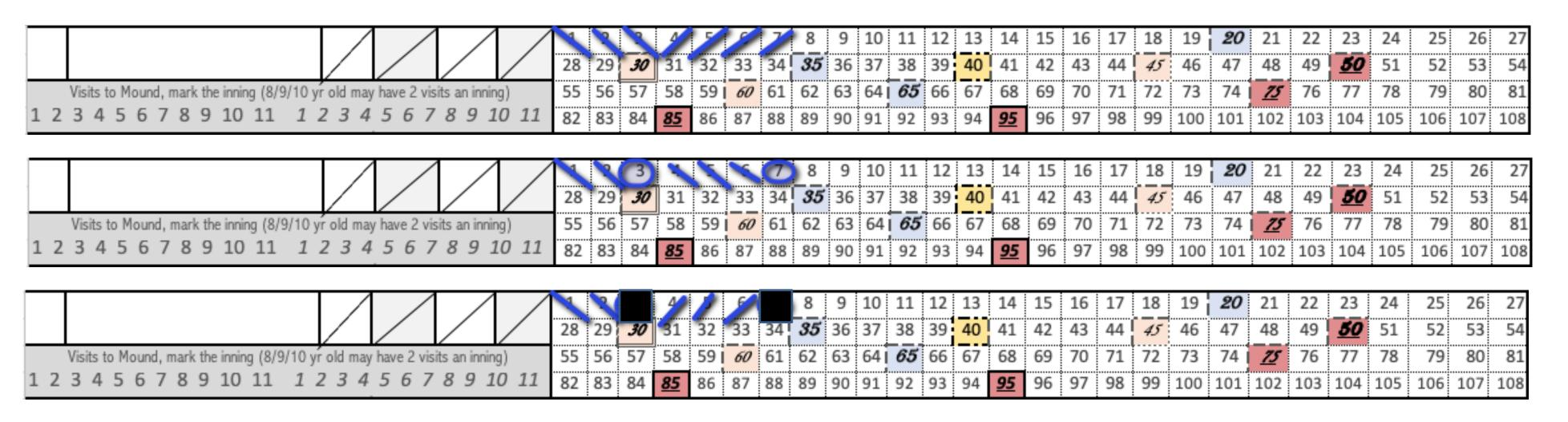
- # 12 started the game.
- In the third inning, #9 starts pitching
- Score was 5 4, pitching team has 5 runs.
- #12 started their last batter with:
 - 1st pitch is 39th pitch, last pitch thrown to batter was 42nd pitch.

This allows for you to stay on one form throughout the game yet still capture everything you need to fill out the pitching affidavit after the game is over.



COUNTING PITCHES

All methods are acceptable for tracking pitches. The key is knowing the first pitch to each batter. All methods is reflecting 3 pitches to first batter, 4 pitches to second batter.



Reminder:

Every pitch is counted, including all fouls, illegal pitches, balks with a delivered pitch, balls in an intentional walk. If umpire calls, "No Pitch", then do **not** count a pitch.

Batter steps out of box – Strike on batter, no pitch counted on pitcher (Rule 3.a)



SECOND GAME IN DAY - PITCHERS

You will continue the log from the previous game.

• I.e. – If that pitcher stopped pitching at 15 total pitches (regardless of a threshold), the next pitch that pitcher pitches, will count at 16 pitches for that day.

Ineligible to pitch second game:

- Intermediate division and below players who pitched in first game
- League age 12 playing Juniors/Seniors who pitched in first game
- Caught 4 or more innings in first game
- Senior/Junior Pitcher reaches threshold of 31 or more pitches in first game

SECOND GAME IN DAY - CATCHERS

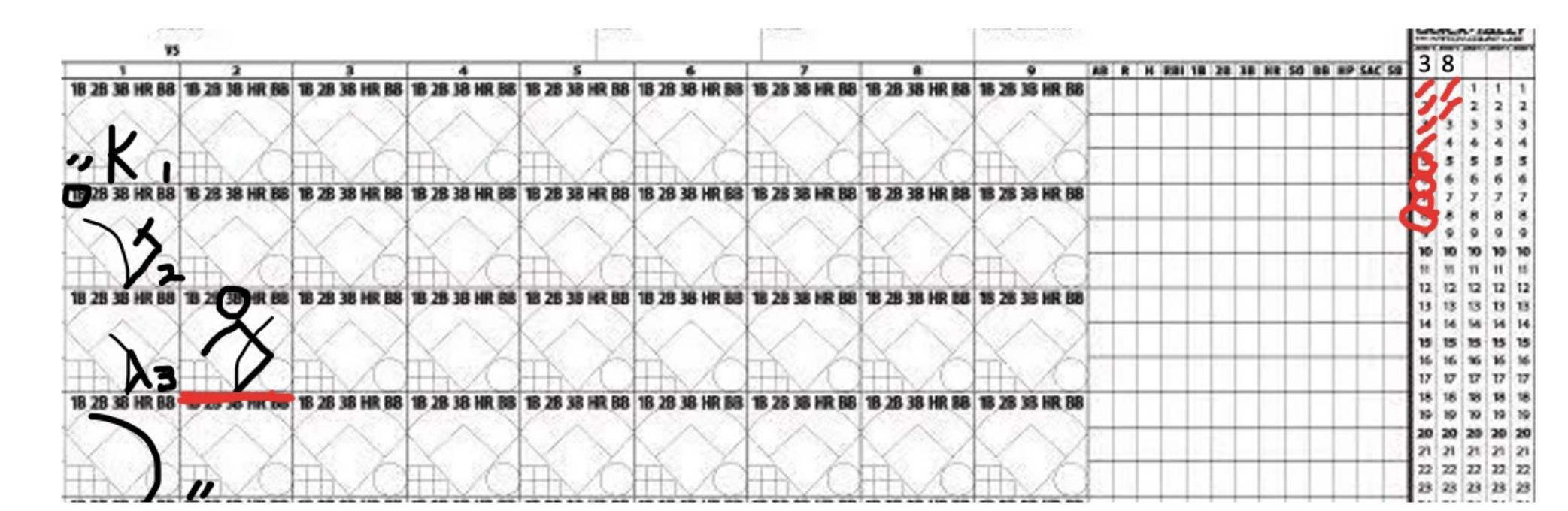
- Player who pitched 41 or more threshold pitches in first game
- Catcher who moved to pitcher, then pitched:
 - Juniors and below: 21 or more threshold pitches
 - Seniors: 31 or more threshold pitches



SCOREKEPERS BOOK

Utilizing Pitch Count Area


Count pitches, one column per pitcher, checkbox the pitches as pitched. Circle last pitch for a batter.



Little League Official District

SCOREKEPERS BOOK

For baseball, log the pitch changes within the inning.



Logging Pitching Changes
Designate within the book
what batter the pitching
change happened on.

Draw a line between Players indicating where pitcher entered



PITCHING AFFIDAVIT

Immediately following each game, the official scorekeeper or pitch counter shall enter the following information on the reverse side of each team's eligibility affidavit in ink.

- Date of game
- Name of each player who pitched
- Softball Number of innings pitched
- Baseball Number of pitches
- Name of opponent
- Score of game when pitchers were changed

Have the Team Manager sign indicating agreement with information entered Have the Tournament Director sign indicating the record is now official

Tournament Scorekeepers Clinic

PITCHING AFFIDAVIT



Pitching Affidavit, Fill out in Ink

Baseball Pitch Count Data Sheet

League:

2 Division:

Additional blank data sheets are available at

Additional blank data sheets are available at LittleLeague.org

8-10	Junior	Division

League Age	Max Pitches Per Day		# of Pitches Thrown	Days of Rest
8	50	1	1 - 20	0
9-10	75		21 - 35	1
11-12	85		36 - 50	2
11-12	00		51 - 65	3
13-14	95)	> 65	4

Senior League

League Age	Max Pitches Per Day		# of Pitches Thrown	Days of Rest
)	1 - 30	0
	95		31 - 45	1
13-16		├	46 - 60	2
			61 - 75	3
)	> 75	4

	3									4		
					Sco	re**			# Days	A		
Date of Game	Level of Play *	Pitcher	League Age	Name of Opponent	Own	Орр	# Pitches Thrown	Threshold Reached	Rest Needed	Scorer or Pitch Counter Initials	Initials	Tournament Director Signature
7/1	District	Joe Smith	12	Downtown	7	8	21	20	0	I.N.T.	I.N.T.	Signature

- 1. Your league name
- 2. Seniors, Juniors, 50/70, etc.
- 3. For TOC, this is just TOC

All Stars:

District

Sectionals

State

Regionals

World Series

4. Your Initials

Threshold equal 1st pitch to the last batter





Mandatory Play



MANDATORY PLAY

All Stars and TOC

Senior Division

There is no mandatory play requirement for rostered players

Junior Divisions and Below

- Consecutive Batting Order
- No mandatory defensive play requirements

Managers are solely responsible for ensuring that all players fulfill the requirements of mandatory play, even if notification is not made.



MANDATORY PLAY

An AT-BAT, for the purposes of meeting the requirements of Mandatory Play

- Player assumes the position of a batter with no count and one of the following occurs:
 - Player is retired as a batter, or
 - Player is retired as a batter-runner, a runner or
 - Player reaches base and scores, or
 - After reaching base safely, the inning or game ends

PITCHER / CATCHER MUST COMPLETE MANDATORY PLAY BEFORE A CURTESY RUNNER MAY BE USED.





Basics

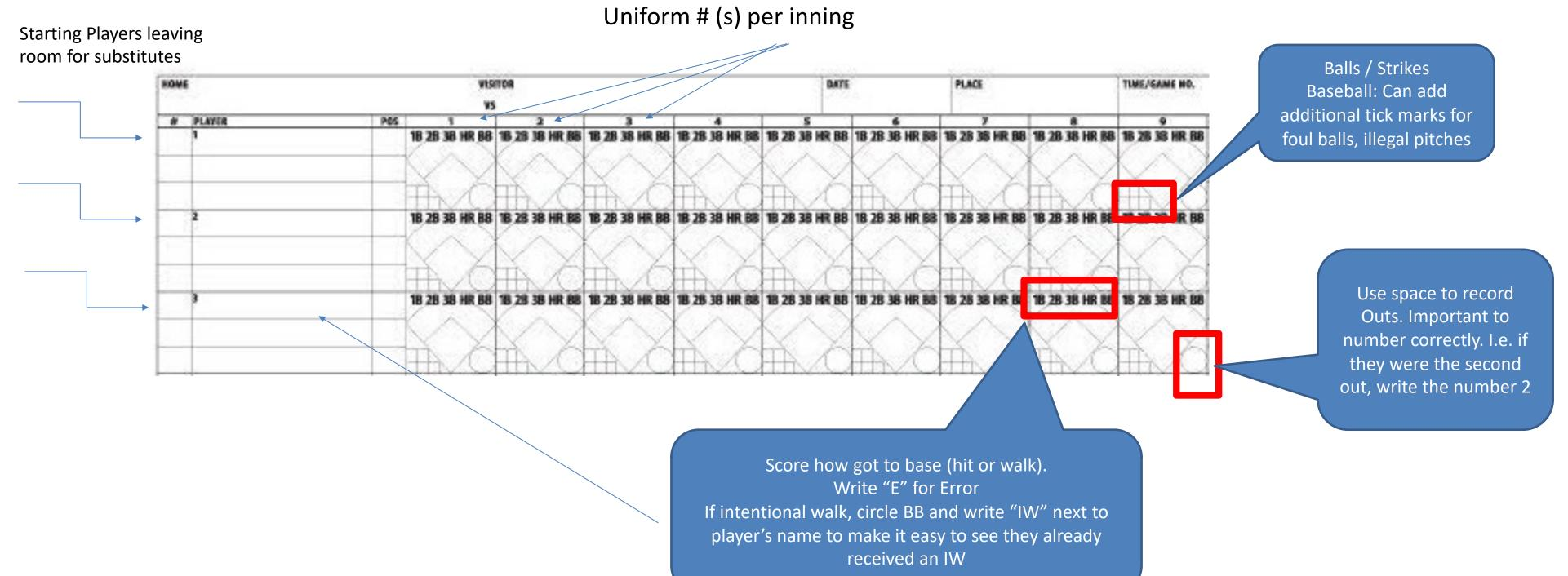
Tournament Scorekeepers Clinic

Little League Official District

SCORESHEET

DISTRICT 17 WILL HAVE STANDARD SCOREBOOKS

Baseball: Use space to record Catcher

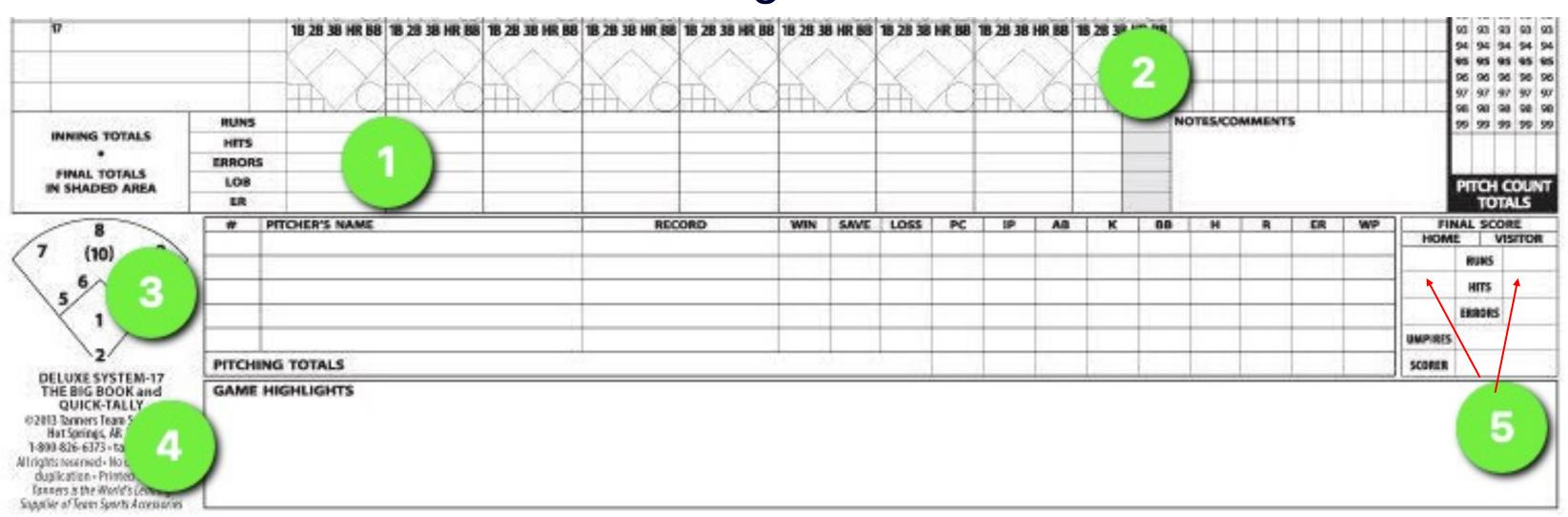


Tournament Scorekeepers Clinic

League Official District

SCORESHEET

- 1. Minimum Record Runs each inning.
 - 1. All other stats are optional
- 2. Notes / Comments Anything noteworthy
- 3. Optional to record pitcher information
- 4. Ejections or other information about the game
- 5. Record final score of game






SCORESHEET

DISTRICT 17 WILL HAVE STANDARD SCOREBOOKS

Although there will be an official pitch counter, scorekeeper should help to compare notes. This section provides an easy solution to count all pitches.

Slash each pitch and circle last pitch to that batter. This example is 3 pitches to that batter.

Softball: Slash the inning that the pitcher pitched in



Little League Official District

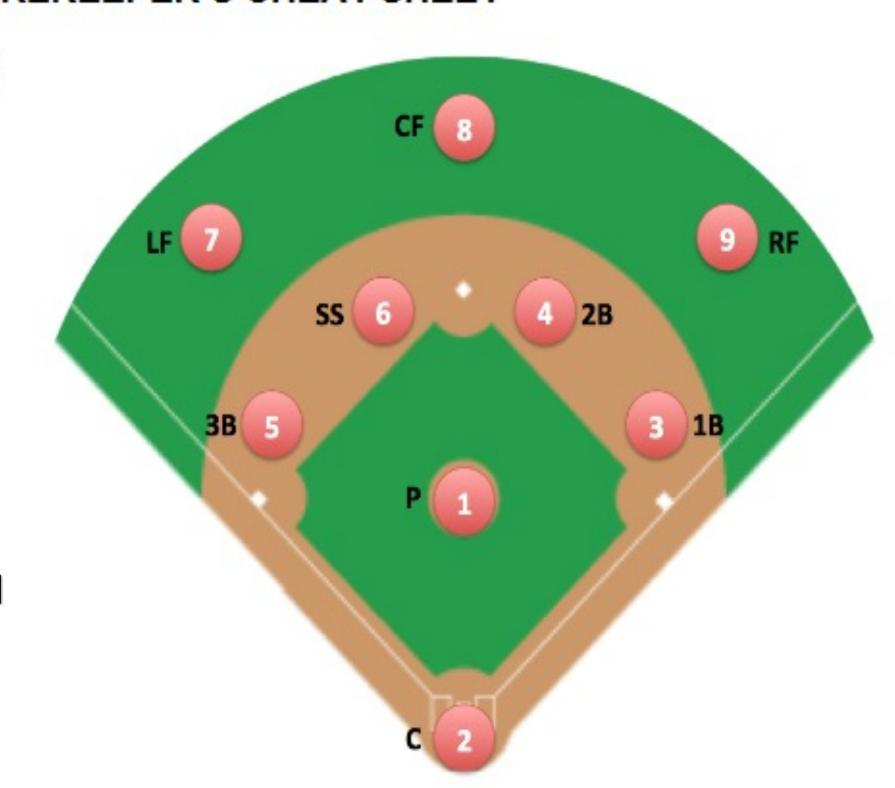
DEFENSE POSITIONS

SCOREKEEPER'S CHEAT SHEET

List of Positions and Numbers

Position	#
Pitcher	1
Catcher	2
First base	3
Second base	4
Third base	5
Shortstop	6
Left field	7
Center field	8
Right field	9

Designated Hitter should have a Position of DH.



ABBREVIATIONS BASICS



Ways to Get on Base and Advance Baserunners

Abbrev	Meaning	Example
1B	Single	Batter is safe on first with a hit
2B	Double	Batter is safe on second with a hit
3B	Triple	Batter is safe on third with a hit
HR	Home run	Can also be a grand slam with 4 RBIs
GRD	Ground Rule Double	Ball bounces over outfield wall, batter given second base
BB	Base on balls	Batter is walked
HP or HBP	Hit by pitch	Batter is given first base due to being hit by a pitch
FC	Fielder's choice	Batter gets on base, but another runner is out – could have been the batter being out (but the fielder "chose" to make another out)
E#	Error	Fielder makes an error so batter gets on base (E3 = error made by first base)
IBB	Intentional base on balls	Batter is walked intentionally
CI	Catcher interference	Catcher's mitt interferes with bat swing, batter given first base
K E2	Dropped 3 rd strike, runner safe at first	Third strike pitch, but the catcher drops it. In Majors, batter can run to base if 1) 1 st base is unoccupied, or 2) 1 st base is occupied and there are 2 outs
#	Runner advanced by batter	Record jersey number of batter on base path for the base runner in the scorebook
SB	Stolen base	Legitimate stolen base (not WP or PB or error)
WP	Wild pitch	Pitcher's fault – catcher would have difficulties catching the ball, so a runner successfully gets to next base during another's at bat
PB	Passed ball	Catcher's fualt – pitch was thrown so catcher should have caught the ball, but missed, so a runner successfully gets to next base during another's at bat
BK	Balk	Pitcher makes illegal motion after coming to a set with a runner on base

Ways to Get Out

Standard scoring when multiple players make an out working together:

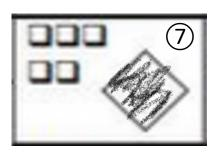
Place the position numbers of those who helped make the out in the sequence that the out was made (i.e., 9-6-3 = right fielder throws to shortstop who throws to 1st base player who gets the out).

Abbrev	Meaning	Example
K	Strikeout swinging	Strike three was a swing and a miss
К	Strikeout looking	Strike three was a called strike by the umpire
L#	Line drive	L6 = line drive out catch made by shortstop
F#	Fly	F8 = fly out catch made by center field
# U	Unassisted	3U = first base was the only player who touched
		the ball and made the out at first
#'s DP	Double play	6-4-3 DP = short to 2 nd to 1 st
#'s TP	Triple play	5-4-3 TP = 3 rd to 2 nd to 1 st
CS	Caught stealing	Base runner tagged out while stealing
SAC	Sacrifice	Additional notation if out led to advancing a base runner

SOME BASIC KNOWLEDGE



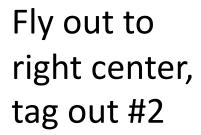
By filling in the box, this shows the batter/runner scored

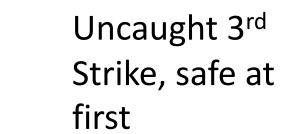


Double Play Where #2 batted into the double play

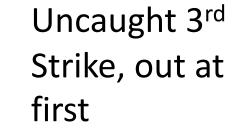
6-4 1st (2)

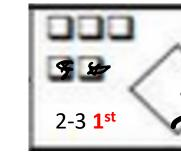
4-3 2nd

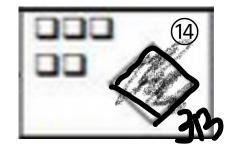




86





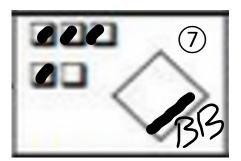


Uncaught 3rd strike does not apply to 8/9/10 year-old division.

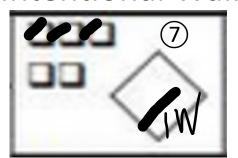


F 8 1st

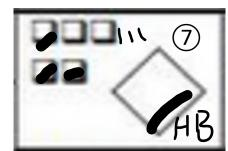
Base on Balls



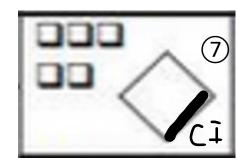
Intentional Walk



Hit by Pitch



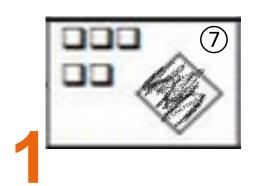
Catcher's Interference



Little League Official District Florida 17


SOME BASIC KNOWLEDGE

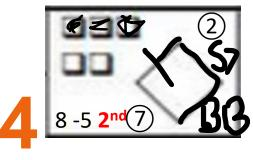
By filling in the box, this shows the batter/runner scored

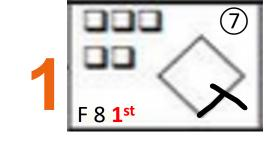


Double Play Where #2 batted into the double play

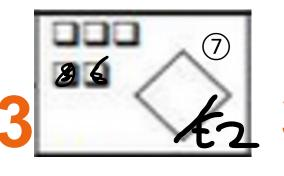
Fly out to right center, tag out #2







Uncaught 3rd
Strike, safe at first



Uncaught 3rd strike does not apply to 8/9/10 year-old division.

Uncaught 3rd


Strike, out at

first

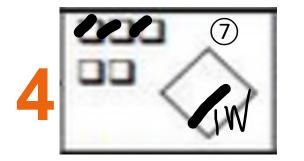
9 4

2-3 **1**st

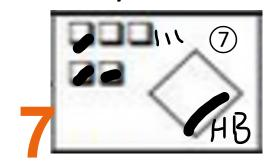
Base on Balls



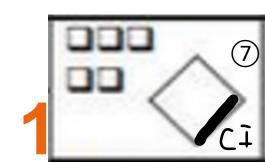
Intentional Walk



Hit by Pitch



Catcher's Interference



designates how many pitches on that batter

FILLING OUT SCOREBOOK FROM LINE-UPS

Little League Official District Florida 17

CONTINUOUS BATTING ORDER

OME			WES WES	eron.			Di	rs	PLACE		TIME/GAME NO.				OUICK-TAI
	LAYER	P05		2	3	4	5	6	7			AR R H RRI	18 28 38 50	50 BB HP 540	S-10-032-017
0 '	Roberta Ruiz		18 28 38 HR 88	18 28 18 HR 88	18 28 38 HR 88	18 28 38 HR BE	18 28 38 HR I	8 18 28 38 HR	88 18 28 38 HR	88 18 28 38 HR	18 18 28 33 HR BB				3 1 1 1 1
			(> >)		()		* /	X	X	X	\times				3 3 3 3
-		-	XX	XX	XX	XX	IX >	(X)		(X)	4× ×				4 4 4 4
			HIVE	HIM	HALL	HAVE	HIM	MIL		Atth					6 6 6 6
36 ²	Joseph Lee	7	18 28 38 HR 88	16 28 38 HR 88	18 28 38 HR 88	18 28 38 HR BE	18 28 38 HR	18 18 28 38 HR	68 18 28 38 HR	88 18 28 38 HR	18 28 38 HR BB				7 7 7 7
								\times	\times	XA	\times				9 9 9 9
-		+	HX X	X X	XX	XX	X 2	TX)	XX >		X X				10 10 10 1
			HIVA	HAAC	HINAL				110/4	HIVA					12 12 12 1
21 3	Isaac Choi		18 28 38 HR 88	18 28 38 HR 88	18 28 38 HR 88	18 28 38 HR BI	18 28 35 HR I	18 28 38 HR	BS 18 25 38 HR	88 18 28 38 HR I	18 28 38 HR 58				13 13 13 t
\neg					(/ \)			X	X	*/	* /				19 15 15 1
\rightarrow		-	1X X	HA X	HA X	A X	1X 2	W.	4X)	14	1 ×				16 16 16 1
_		-	HIM	HINA	HIVL					THINK		8			17 17 17 17 1
11 [Jessica Sims	1	18 28 38 HR 88	18 25 38 HR 86	18 28 38 HR 88	18 28 38 HR (R	18 28 38 HR)	18 28 38 HR	88 18 28 36 HK	88 18 28 38 HK	18 18 28 35 NR 88				19 19 19 1
								\times	*	1	*				20 20 20 2
\rightarrow		10	HA VA	His X	H. A	X X	H 2	VIX 3	STA 2	VA 2	Vik X	-			22 22 22 2
_			TING						2 VIII	ATTIVA		-			23 23 23 2
7 1	Bianca Rock	5	18 28 38 HR 88	16 25 36 HK BB	18 28 38 HK 88	18 28 38 HR 68	18 28 38 HR	IB 28 38 HR	88 18 28 38 HR	88 18 28 38 HK	18 18 28 33 HR BB				25 25 25 2
								X	X	*/					26 26 36 2
-			H A	The X	H /	The second	17	Vito /	AT 2	1 /	44 ×	-			27 27 27 2
_,		-													29 29 29 2
3 *	Blake Jones	6	18 28 38 HR 88	18 28 36 HR I	18 28 38 HR	88 18 25 35 HR	88 18 28 38 HR I	18 18 28 38 HR B8				30 30 30 3			
		- 6					X /		XX	A A	*				32 32 32 3
-		+	HA X	H X	X X	XX	X 2	JA V	8 X 2	VX 2	SHX X				28 33 33 3
		_	HAZL		History	HILL	HAAL	ATTAC	HIVA	HIVA					36 35 35 3
5	Nila Ayda	4	18 28 38 HR 88	18 28 38 HR 88	18 28 38 HR 88	18 28 38 HR BI	18 28 38 HR	8 18 28 38 HR	88 18 28 38 HR	88 18 28 38 HR	18 18 28 33 HR BB				36 36 36 3
	***************************************				* / \)		*/~	X	$X \wedge$	* /	* 2				37 37 37 3
-		1	H /	HX X	XX	HX X	W. 2	TX 3	SAX 2	XX 2	4X X				39 39 39 3
							HINA		THA!	ATTACK.					40 40 40 4
92 *	Maria Gomez	9	18 28 38 HR 88	16 28 38 HR 88	18 28 38 HR 88	18 28 38 HR 58	18 28 38 HR I	18 18 28 38 HR	88 18 28 38 HR	88 18 28 38 HR I	18 28 33 HR 88				4244
								XX	X	*	*/\/				48 48 48 4
-			X /	XXXX	A 13	A X	1X 2	JAX 9	2 X	VAX ?	- X				45 45 45 4
		-	TIVO		HIV				ATINA	THE STATE OF THE S					46 46 46 4
L	Timothy Hays	3	18 28 38 HR 88	18 25 38 HR 88	18 28 38 HK 88	18 28 38 HR 88	5 18 28 36 HR I	18 28 38 HR	55 TS 25 35 HK	88 18 28 38 HK	18 18 28 33 HR 58				48 48 48 4
							1	\mathbb{A}	* / \	$X \sim$	* / \ /				40 40 40 4
\pm			H >	1	HX X	HA X	A 2	17	SHA 2	W >	THE X				50 50 50 5 51 51 51 5
-		-	HINAG		HiV	HIVA				HINA					52 52 52 5
7 *	Leonard Oswald		18 28 38 HR 88	38 25 38 HH 56	16 28 36 PM 86	18 28 38 HK 68	16 28 36 ms.)	16 15 25 36 HR	DG 18 25 35 NK	58 18 25 38 HK	18 28 33 HR BB	8			9 9 9 9
							1/		*	*					55 55 55 5
\rightarrow			TX /	The A	H	HA /	17	The s	A 11	Th. /	Villa X				56 56 56 5
-									ATTIN A	HILL	HINA			4444	37 37 37 3 CSe CSe CSe CSe C
3 "	Ivan Gerhold	8	18 28 38 HR 88	18 28 36 HR 56	18 28 38 HK 88	18 28 38 HR SI	8 18 28 38 HR	SB 18 28 36 H	88 18 28 36 HR	88 18 28 38 HR	88 18 28 38 HR BI				50 50 50
		1.00	K/ 3			A	1/	1		A.A.	A.A.	18			60 60 60 6
+		- 3	H X	H X	1 ×	A 1/2	17	STA STATE	XXX)	THE ?	VX X				62 62 62
					HIV	TIME		HIV.		HIM		1			6 6 6
5 12	Anne Harrison	2	18 28 38 HR B8	18 23 38 HR 88	16 28 38 HR 88	18 28 38 HR N	8 18 28 38 HR	18 28 38 HF	88 18 28 38 HR	BB 18 28 38 HR	88 18 28 38 HR BI	3			65 65 65
				(A)				XA	XA	XX	XA				66 66 66
+			XX	X X	XX	XX	1X >	X	XX.	AX)	XX X				67 67 67
		1 3	HANGE	HI A	HAA	HAM	HASI	1113. 20	HAZ	HAA	1118 /8	9/			69 69 69

FILLING OUT SCOREBOOK FROM LINE-UPS

League
Official District
Florida 17

SOME HIGHLIGHTS

ROWE		WES WES	mon			DAI	ne .	PLACE		TIME/EAME NO.		OLICK-TALLY
# PLAYER	P65	3	2	3	4	5	6	7	8	9	AR R H RBI 18 28 38 HR SO BB HP SAC S	
10 Roberta Ruiz		18 28 38 HR 88	18 23 38 HR 56	16 28 36 HR 88	18 28 38 HR 58	5 16 26 36 HR B	8 18 28 38 HR 8	8 18 28 35 HR B	8 18 28 38 HR I	8 16 26 35 HK 66		2 2 2 2 2 2
Ineligible pitch										$\wedge \wedge \vee$		3 3 3 3 3
		THE O	The A	TA A	TA A	TAX	TAK	TAK	The K	TAK		5 5 5 5 5
36 ² Joseph Lee	7	18 28 38 HR 88	16 28 38 HR 86	18 28 38 HR 88	18 28 38 HR BE	18 28 38 HR B	8 18 28 38 HR 6	8 18 28 38 HR B	8 18 28 38 HR 8	8 18 28 38 HR BE	B	7 7 7 7 7
30 Joseph Lee	/					V	V.	$V \sim 1$	YA	$\Psi \wedge \gamma$	3	8 8 8 8 8
		XX	XX	XX	XX	DY Y	XX		TO Y		1	10 10 10 10 1
		HAZO		HAZC		HAC		HALL	HAA			# # n n n
21 Isaac Choi		18 28 38 HR 88	18 28 38 HR 88	18 28 38 HR 88	18 28 38 HR 88	18 28 38 HR B	8 18 28 36 HR B	8 18 28 38 HR BI	8 18 28 38 HR B	8 18 28 38 HR BE		13 13 13 13 1
						X A	X	X A	X /	\times		14 56 56 56 5
	-	X X	XX	XX	XX	XX	X X	TX X	JX X	4X. X		16 16 16 16 16
		HALL	HALL	HIVA	HNA	HIMA	HAA	HIM	HIM	HIMA		17 17 17 17 17
41 * Jessica Sims	1	18 28 38 HR 88	18 28 38 HR 88	18 28 38 HR 88	18 28 38 HR BB	18 28 38 HR B	8 18 28 38 HR B	8 18 28 38 HR BI	B 18 28 38 HR B	8 18 28 33 HR BB		18 16 18 18 18 19 19 19 19 19
Verbal IW		(\land)			A	XX.	\times	X	$\mathbb{X} \wedge \mathbb{X}$	\times		20 20 25 20 2
VCIDATIV	1 8	H X	HX X	H X	A X	1X X	1 ×	XX X	140 X	The X		21 21 21 21 21 2
		10 70 70 00	THE TO SER HER CO.		TO 10 10 UP OF	77 70 70 70 70			777 70 70 40 0			28 23 23 23 25 25 24 24 24 24 24 24 24 24 24 24 24 24 24
7 Bianca Rock	5	18 28 38 HR 88	18 20 36 HM DD	10 28 35 HK 86	16 25 36 NR 66	10 ZD 30 MK 0	B 18 28 36 HM B	5 15 25 36 FR D	B 18 28 38 HR 8	8 18 28 33 HR BE		25 25 25 25 2
			1									26 26 36 26 2
		The Co	tris /		TIN A	10	tis /	1	the /			27 27 27 27 27 2 28 28 28 28 28 2
22 5 21 1		18 28 38 HR 88	18 28 18 HR 88	18 78 18 HD RR	10 20 10 10 10	10 20 30 HD D	R 18 28 18 HP 8	9 18 28 18 HP RI	B 18 28 38 HR B	8 18 28 38 HR BE	(29 29 29 29 2
33 [®] Blake Jones	6	10.20.30.111.00			7	V	D. 20	1	7	7		30 30 30 30 30 3
Ineligible Catch	- 0	\vee			VV		1/2			1	4	32 32 32 32 5
					TA C	TAX	X AT	The ACT	TA X	The A		34 34 34 34 34
15 Nila Ayda		18 28 38 HR 88	18 28 38 HR 88	18 28 38 HR 88	18 28 38 HR BB	18 28 38 HR B	8 18 28 38 HR B	8 16 25 36 HR BI	8 18 28 38 HR II	8 18 28 38 HR BB		35 35 35 35 35 36 36 36 36 36
15 Nila Ayda	4		1 A			V	4		¥ ^	V		7 7 7 7 7 7
		\times	VY		V X							36 36 38 36 3
		HA (C)	HA A	HAZO	HA.C	HARA	TAK	THAT	THAT	HAA		39 39 39 39 3 40 40 40 40 40
92 * Maria Gomez	0	18 28 38 HR 88	18 28 38 HR BB	18 28 38 HR 88	18 28 38 HR 88	18 28 38 HR B	8 18 28 38 HR S	8 18 28 38 HR BI	8 18 28 38 HR 8	8 18 28 38 HR 88	B	41 41 41 4
Iviaria Goinez	9					X A	Y A	V A	Y	YA	} 	88888
	-	XX	XX	XX	XX	IX X	IX X	X	TX >			45 45 45 45 45
	-	HAZO	HAVE	HAZ	HA	HAL	HA	HALL	HALL	AHL		46 46 46 46 46
1 Timothy Hays	3	18 28 38 HR BB	1B 28 3B HR 88	18 28 38 HR 88	18 28 38 HR 88	18 28 38 HR B	B 18 28 38 HR B	8 18 28 38 HR B	B 1B 2B 3B HR B	8 18 28 33 HR 88		40 40 40 40 40
,,						X / \	$\mathbb{X} \wedge \mathbb{A}$	\times	X / \	* ^ 3		40 40 40 40 4
	+	HX X	A 7	HX X	H X	X X	13. X	XX X	1X X	1X X		50 50 50 50 50 51 51 51 51 5
	_	HAZE		HRAD	HAVE	HAVE			HINA	HIVA		52 52 52 52 53
17 Leonard Oswald		18 26 38 HR 88	38 JS 38 HR 86	18 28 38 HR 88	18 28 38 HR 88	16 ZB 36 HR B	8 18 28 38 HR B	5 18 25 35 HR B	B 18 28 38 HR B	8 18 28 33 HR BE		9 9 9 9 9
Start catch B5	2 5			M				1/				55 55 55 55 5
	1 3	The A	The A		The A	The K	The A	The X	to X	TIL /		56 56 56 56 9 37 37 37 37 37 3
		10 70 30 UD 00	19 70 10 UD PO	18 20 20 U2 PA	10 10 10 10 10	2 20 20 30 42 0	8 18 19 20 UP F	2 70 70 W LD 0	0 10 10 10 10	88 18 28 38 HR B		The The The The T
23 Tivan Gerhold	8	18 28 38 HR 88	E 23 30 IN 60	10 AD 30 MK 88	10 AS 30 MM BI	10 AD 36 RK 8	ID 2B 36 PM 8	10 20 30 FR(B	10 20 30 HK	10 20 35 HR B		50 50 50 50 5 60 60 60 60 6
	- 30		V	VV	1				1			61 61 61 61
	1 3	A	HI A	The A		The R	The A	The A	TIN /	TIL		62 62 62 62
r 12	-	18 28 38 HR ER	18 28 18 HD 66	18 28 38 HD DD	18 28 18 HD BI	R 28 28 38 HP 0	R 18 28 38 HP I	18 28 18 HP B	R 18 28 38 HO	18 18 28 18 HP D		64 64 64 64
5 Anne Harrison	2	10 LD 30 III 00		2 30 III 00	20 JO IM IN	10 and 100 (10)	- A - A - A - A - A - A - A - A - A - A		20 30 mk			65 65 65 65
Stop catch B5	NP ,		V	VV	VV		N	N	NA			67 67 67 67
Ineligible pitch		TA		The A		The	TIA X	TIME	TIL X	TIVE		GR GR GR GR GR
40.	-	10 30 30 10 00	NO 30 30 110 00	10 30 30 HD 00	ID 10 10 ID 0		0 10 20 20 100	2 20 20 20 10 0	0 10 10 10 10			69 69 69 69 6

SCORING FOR INJURY/SICK/EJECTED



OME		WES WES	mon			DATE		PLACE		TIME/GAME NO.		OUCK TALL
# PLAYER	P05		2	3	4	5	6	7	8		AR R H RRI 18 28 38 HR SO BR HP SAC SO	
10 Roberta Ruiz		18 28 38 HR 88	18 28 38 HR 88	18 28 38 HR BE	18 28 38 HR BE	18 28 38 HR B8	18 28 38 HR 88	18 28 35 HR 88	1B 2B 3B HR BE	16 28 33 HR B8		1 1 1 1
Ineligible pitch				K-2/\()	* /	K/\)				K / X		3 3 3 3
mengible pitch	-	XX	XX	XX	XX	XX	XX	XX	XX			4 4 4 4
		HAZ	HILL	HALL	HALL		HALL	HAAL	HILL			6 6 6 6
36 ² Joseph Lee	7	18 28 38 HR 88	18 28 38 HR BS	18 28 38 HR 88	18 28 38 HR BB	18 28 38 HR 88	18 28 38 HR 68	18 28 38 HR 88	18 28 38 HR 88	18 28 38 HR BB		7777
	-									KAX		8 8 8 8
	_	XX	XX	XX	XX	XX	XX	XX	C X	X X		10 10 10 10
		HA A	HAZ(HALL	HAC	HAZE	HARC	HAA	HA.C			H H H H
21 Isaac Choi		18 28 38 HR 88	18 28 38 HR 88	18 28 38 HR BE	18 28 38 HR BE	18 28 38 HR 88	18 28 38 HR BB		12 12 12 12 13 13 13			
isaac ciioi	-		(~)	()	100	V.A.			V.X	VAN		14 14 14 14
		SICK	V V	VY	VY	N N	W W	V	VV			10 15 15 15
				TA A	TACK	TAX	The ACT	TA	TA C	TIN X		17 17 17 17
14 A Locaigo Cimas	-	18 28 38 HR 88	18 28 38 HR 88	18 26 38 HR 85	18 28 38 HR RE	18 28 38 HR RR	18 28 38 HR 58	18 28 38 HR 88	18 28 38 HR R	18 28 38 HR BB		18 16 18 18
11 * Jessica Sims	1		7	1	7				V	7		19 19 19 19
Verbal IW								1				20 20 25 20 21 21 21 21
		TA VO	Th 6		The A	HK M	the so	The A	HIV X	the M		22 22 22 22
	-											23 23 23 23
7 📍 Bianca Rock	5	18 28 38 HR BB	16 25 36 HK 86	18 28 38 HK 88	18 25 38 HR 68	16 ZB 38 NK 88	18 28 38 HR 88	18 28 38 HR 88	1B 2B 3B HR BE	18 28 38 HR BB		26 25 25 25
			1									26 26 26 26
	-	XX	XX	LX X	IX X	LX X	XX	XX	IX X	IX X		27 27 27 27
		HAVO	HAVE	HIVA	HALL	HAL	HIVE	HAZ	HXX	HAL		29 29 29 29
3 Blake Jones	6	18 28 38 HR 88	18 28 3 HR 88	18 28 38 HR BE	18 28 38 HR 88	18 28 38 HR BB	18 28 38 HR 88	18 28 38 HR 88	18 28 38 HR 80	18 28 38 HR BB		30 30 30 30
	0								1	YAY		20 30 31 31
Ineligible Catch	-	N V	VV	1/2 1/2	VV		1	V	N. X	TV M		32 32 32 32
		TA ZO	TA AC		TA K		TX ATT	The A				34 34 34 34
r 7 Nilo Audo		18 28 38 HR BB	18 28 18 HR BS	18 28 38 HR BS	18 28 38 HR RR	18 28 38 HR BB	18 28 38 HR 88	15 25 35 HR 86	18 28 38 HR IN	18 28 38 HR BB		35 35 35 35
5 Nila Ayda	4	-	7			1			1	1		37 37 37 37 37 37 37 37
			1	1/3/			1/1/		1//			36 36 38 38
		The Co	HI A	Tr.	1	The Co	The A	The A	m /	THE P		39 39 39 39
												40 40 40 40
92 * Maria Gomez	9	18 28 38 HR 88	16 ZS 36 HK 56	18 28 36 HK 80	18 28 38 HK 50	15 25 36 NR 56	18 25 36 HR 86	18 25 30 HK 58	18 28 36 HK B	18 28 38 HR 88		4444
										* / / /	8	8 8 8 8
	-	X 2	XX	1 %	XX	IX X	XX	X 2	IX. X	1X X		45 45 45 45
	-	HAZO	HAVE	HAZ	HIVE	HAA	HAVE	HALL	HOAL	HIA		46 46 46 46
l 🕴 Timothy Hays	3	18 28 38 HR B8	18 28 38 HR 88	18 28 38 HR 88	18 28 38 HR 88	18 28 38 HR 88	18 28 38 HR 88	18 28 38 HR 88	18 28 38 HR BE	18 28 33 HR 88		47 47 47 47 48 48 48 48
Timetiny mays	-			(A)		* ^)				K A X		40 40 40 40
	_	XX	XX	X	IX X	XX	IX X	LX X	LX X	LX X		50 50 50 50
		HAZE	HAZO:	HAZ	HAVE	HAA	HAVE	HAVE	HAX	HAAI		\$1 \$1 \$1 \$1 \$2 \$2 \$2 \$2
7 Deonard Oswald		18 26 38 HR 88	18 28 38 HR 88	18 28 38 HR 88	18 28 38 HR BE	18 28 38 HR 88	18 28 38 HR 68	18 28 38 HR 88	18 28 38 HR 84	18 28 38 HR BB		8 8 8 8
	-		1 2 3		1			PAN.	(X)	VAN		54 54 54 54
Start catch B5	² ₅		1	V			VV					55 55 55 55 56 56 56 56
			TIN A	TAM	III C	TIL /			TA A	TIL ()		37 37 37 37
- 11	-	18 28 38 HR 88	10 70 16 UD 80	18 28 38 HR BE	18 28 38 HR R	18 28 38 HR RE	18 28 38 HR 80	18 28 38 HR BE	10 70 70 40 0	8 18 28 38 HR 88		THE THE THE TA
3 " Ivan Gerhold	8	10 2D 36 ray 00	10 20 30 mm 00	10 20 30 FM BC	10 20 30 rin 00	E 20 30 IN DE	10 20 30 nm 00	6 25 30 FR DC	10 20 30 fix 9	0 10 20 30 mm 00		50 50 50 50
	- 30	1	100	(X)	1	1/	1		KX.	12		60 60 60 60
	1 - 3	H X	His X	X	11 ×	TA Z	THE X	HX X	The X	The X		62 62 62 62
		HIND	HIVA	HìV	HIVE	HIVE	HIVE	HIVE	117	THAT		6 6 6 6
5 Anne Harrison	2	18 28 38 HR BB	18 28 38 HR 88	18 28 38 HR BE	18 28 38 HR BE	18 28 38 HR BE	18 28 38 HR BE	18 28 38 HR BE	18 28 38 HR B	8 18 28 38 HR B8		65 65 65 65
	NP .	(((1)				X /\		1	X X		66 66 66 66
Stop catch B5	NP 5	XX	XX	XX	XX	X X	XX	X X	XX	XX		0 0 0 0
neligible pitch		The second		TIN A	The A		Y X	1 1	ALL VICE	A I November 1		68 68 68 68



EJECTED PLAYERS OR COACH

*	PLANTE	P05	18 38 38 49 89	2 16 16 10 UD DD	18
10	Roberta Ruiz		10 20 30 MK 06	22 30 M 00	-
In	eligible pitch		XX	XX	1
36	² Joseph Lee	7	18 28 38 HR 88	16 23 38 HR 56	18:
			XX	XX	
21	3 Isaac Choi		18 28 38 HR 88	18 28 38 HR 88	18:
			18 28 38 HR 88		10
	* Jessica Sims	1	10 20 30 RN 90	0 20 20 III. 100	10
V	erbal IW	1	AX	AX	T
7	⁵ Bianca Rock	5	18 28 38 HR 88	18 29 38 HR 98	18
			18 28 38 HR 88	9 29 1 3 10 00	Ì
33	Didite solites	6	10 30 m po	2 2 M NR 100	-
	Ineligible Catch		XX	AX	T
15	Nila Ayda	4	18 28 38 HR 88	16 29 38 HR 56	
		8	AA		F
92	* Maria Gomez	9	18 28 38 HR 88	of HR BB	18
		8			T
1	⁷ Timothy Hays	3	o 28 38 HR 88	18 25 38 HR 68	18:
EJ	ECTED T6 1 out		XX	XX	T
17	Leonard Oswald		18 26 38 HR 88	18 23 38 HR 88	18
Sta	rt catch B5	2 5	XX	XX	1
23	" Ivan Gerhold	8	18 28 38 HR 88	18 23 38 HR 68	18
			XX	XX	1
5	Anne Harrison	2	18 28 38 HR 58	16 23 38 HR (68	18
Sto	p catch B5	NP s			N
	igible pitch		Control of the last of the las		

If player, in ink, write information

Make sure Tournament
Director is informed
immediately





Logging this information could help the umpire if there are any questions.





Scorekeepers and Pitch Counters
Time Called – Defensive/Offensive



VISITS - BASEBALL & SOFTBALL

Offensive Visits

1 Per inning

Defensive Visits

8-9-10 Division

- 3rd visit in inning, replace pitcher
- 4th visit per game, replace pitcher

All Other Divisions

- 2nd visit in inning, replace pitcher
- 3rd visit per game, replace pitcher

If defensive manager makes changes without talking to any defensive players, this will not count as a "visit".

When one team has been granted a "timeout" the opposing manager may confer with his/her team, provided they do not delay the game in any way.

NOTE: Intermediate and above, since pitchers can be moved defensively and come back as a pitcher,


Important to track all visits for that pitcher through the game.



DEFENSIVE VISITS

Any visit (except injury) on defense is a "trip to the mound". If manager calls time, talks to right fielder, that counts as a trip for that inning and for that pitcher. Can log trips:

Towards the bottom of your score page, you can write "Trip" in the proper inning



On the pitcher log, circle or X the inning of the visit

Uniform Pitcher Name	League Age/ Pitch Limit	Inning Entered / Removed	Score Own/ Opp	<u>Total</u> Pitches / <u>Threshold</u> Pitches
Visits to Mound, mark the inning (8/9/10 y				~ .
Visits to Mound, mark the inning (8/9/10 y 1 2 3 4 5 6 7 8 9 10 11 1	_			





Scorekeepers and Pitch Counters PITCHING & CATCHING



PITCHING RULES — SOFTBALL

Little Leage and Below

- One day rest is required before first TOC game
- Less than 7 innings No rest is required
- 7 or more innings 1 day rest is required
- Can not pitch in more than 12 innings in a day
- Can return to pitch at anytime, but only once in the same inning as removed, provided the pitcher was not removed from the game.

Junior/Senior

- There are no restrictions, limits, or days rest
- Can be removed from the game and reenter as pitcher for that inning, and can only reenter once
- Pitcher remaining in the game, may return at any time, but only once in the same inning as removed

Suspended games resumed the following calendar day: The pitchers of record at the time the game was halted may continue to pitch to the extent of the remaining eligibility that pitcher would have had during the previous day. However, in no event shall any pitcher pitch more than twelve (12) innings in any game.



PITCHING LIMITS AND REST

- BASEBALL

Pitch Limits & Rest Requirements

Senior League	
12-year-old	85 Maximum
13 – 16-year-old	95 Maximum

Days Rest

1-30 pitches 0 days

31-45 1 day

46-60 2 days

61-75 3 days

76+ 4 days

Days Rest (12 yr old)

1-20 pitches 0 days

21-35 1 day

36-50 2 days

51-65 3 days

66+ 4 days

Juniors and below

8-year-old	50 Maximum
9 – 10-year-old	75 Maximum
11 – 12-year-old	85 Maximum
13 – 14-year-old	95 Maximum

Days Rest

1-20 pitches 0 days

21-35 1 day

36-50 2 days

51-65 3 days

66+ 4 days



PITCHING RULES - BASEBALL

Threshold

If a pitcher reaches a day(s) of rest threshold while facing a batter, the pitcher may continue to pitch until:

- The batter reaches base
- The batter is retired
- Third out is made to complete the half inning or the game
- The pitcher is removed from the mound prior to the batter completing his/her at bat.

The pitcher will only be required to observe the calendar day(s) rest of the threshold he/she reached during that at-bat, provided that pitcher is removed, or the game is completed before delivering a pitch to another batter.



BASEBALL DAILY LIMITS

Daily Game Limits for Pitchers (Threshold Applies)

Intermediate and Below

Only One Game per Day

12 Year Old Jr/Sr

Only One Game per Day

Junior/Senior

30 or less in Game 1, may pitch in another game that day

More than 30, one game only

Threshold applies to determine the count

Under no circumstances shall a player pitch in three (3) consecutive days. A game suspended, does count towards pitching a day.



PITCHING RULES - BASEBALL

Pitchers, once removed from the mound:

- Little League and Below May not return
- Intermediate/Junior/Senior A pitcher remaining in the game, but moving to a different position, can return as a pitcher anytime in the remainder of the game, but only once per game.



PITCHER TO CATCHER

Pitcher to Catcher- Regulation VI - Pitchers (Baseball)

41 or more pitches may not catch for remainder of the Day (Threshold applies)

Pitcher starts batter, first pitch is the 40th pitch. Pitcher completes the batter at 45 pitches.

Yes, may become catcher

Pitcher starts batter, first pitch is 41st pitch or greater.

May not catch remainder of the Day







Little League Official District

CATCHER TO PITCHER

Regulation VI – Pitchers (Baseball)

Any player who had played the position of catcher in four (4) or more innings in a game is not eligible to pitch on that calendar day.



Regulation VI – Pitchers (Baseball)

Any player who had played the position of catcher

- In three (3) or less innings in a game
 - Moves to Pitcher and delivers
 - Not Senior League: 21 or more pitches (threshold)
 - Senior League: 31 or more pitches (threshold)

May not be catcher for the remainder of the calendar day



Catching one pitch in an inning; counts as catching an inning



IMPORTANT TO TRACK CATCHER

INNINGS - BASEBALL

			_
12	Lee Roth	3	
15	Míchael Macdonald	4	
5	Mícheal Kaí	6	
6	Bella Smíth	2	=Starting Catcher
8	Julío Cardenas	4	
			= Catcher bottom of thi
7	Isaíah Morrís	2(B3-5)	and caught in 5th inning
11	Joe Chung	1	
9	Robert Newman	5	
		- 1	=became catcher botto
5	Thomas Turner	9 2(B5)	of fifth
2	Eríc Gray	7	
6	Kyle Lamb	8	
	Substitutes		
7	Isaíah Morrís		
15	Michael Macdonald		

Catching one pitch in an inning, counts as catching an inning



VERBAL INTENTIONAL WALKS

All Divisions

- *Anytime during at Bat
- *Batter is placed on 1st base
- *Appropriate number of balls are added to pitch count

Track Players

Each player may only be verbally intentionally walked once

You can still intentionally walk anyone without limits by throwing pitches





Scorekeepers and Pitch Counters
Suspended Games

Little League Official District Florida 17

SUSPENDED GAMES

Upon Suspension of Game

- Clearly note where offensive players are
- Line Up accurately reflects batting order
- Make sure Balls/Strikes on batter are clearly noted
- Make sure Pitching affidavit is accurate

Resume Game

- Same Batter up to Bat with same balls/strikes
- Same batting orders
- Same defensive players (or legal substitute)
 - Check pitcher affidavit for eligibility



SUSPENDED GAME - BASEBALL

Game resumes next calendar day

20 or less pitches

Seniors: 30 or less

 Pitch count begins at zero for resumption 21 – 40 pitches

Seniors: 31 - 60

 Pitch count begins at number left off at

Game resumes more than one calendar day later

Pitcher has not pitched in other games

Rules above apply

Pitcher has pitched in another game

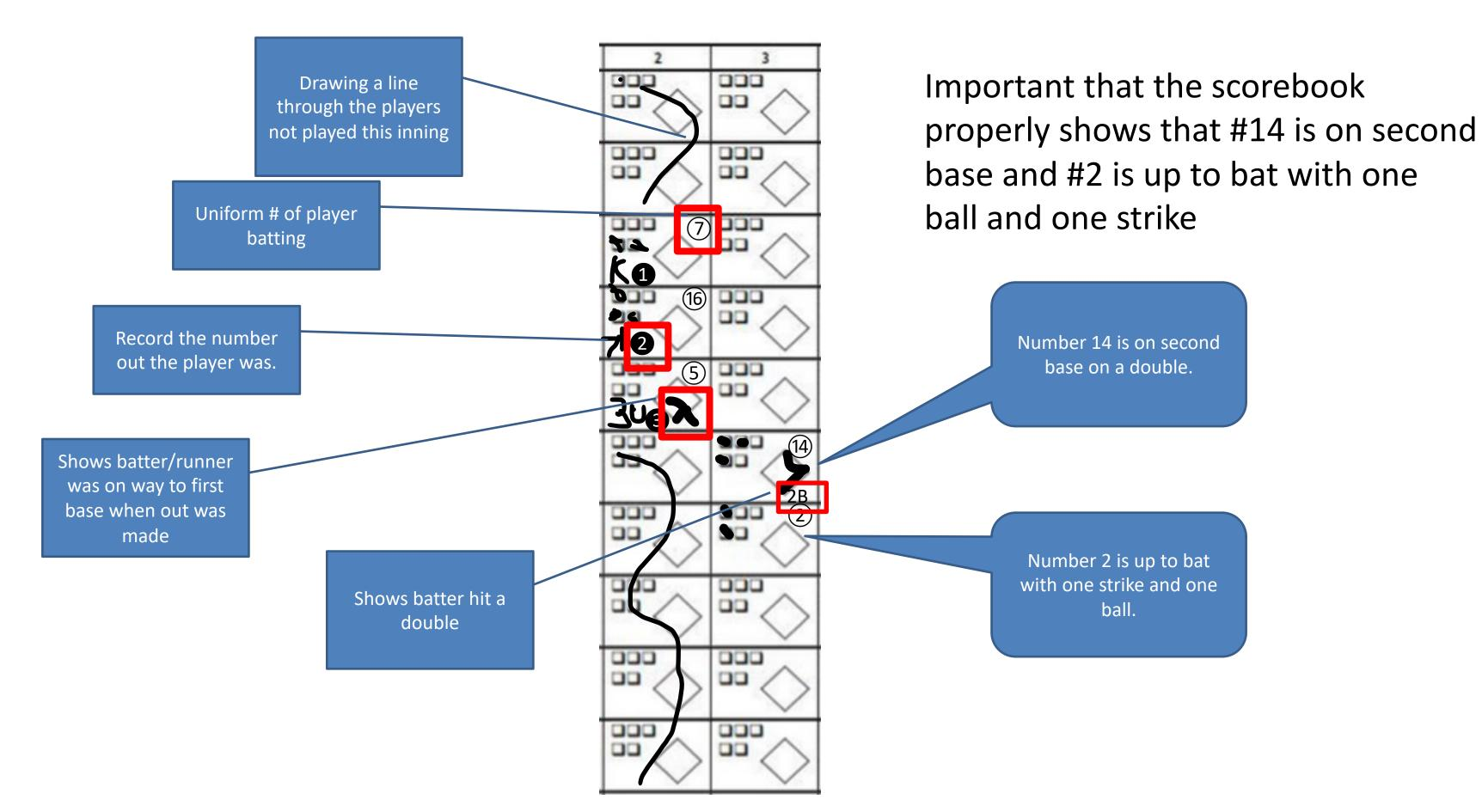
 Normal pitch rest days based on those games apply Each day pitched counts towards the 3 consecutive days pitched rule.

I.e.
Monday pitched 17
pitches,

Game suspended.
Pitch on Tuesday
with a pitch count
starting at zero.
Pitcher only pitches
19 threshold pitches
on Tuesday.
May not pitch on
Wednesday due to 3
consecutive day rule



GAME SUSPENDED 3RD INNING







Batting Out of Turn



Scorekeeper may not alert anyone of batting out of turn.

- 1. Batter "Sam" bats when "Palmer" should be up. If fixed while Sam is batting, Palmer takes Sam's place with the count Sam incurred.
- 2. Batter "Sam" bats when "Palmer" should be up. Team protests after Sam completes at bat but **before** next pitch is thrown:
 - Palmer is out and Sam is removed from base.
 - Any players advanced on ball batted in play, are put back to spot of last pitch.
 - Next batter after Palmer is proper batter, which might be Sam.
- 3. Batter "Sam" bats when "Palmer" should be up. Team protests after Sam completes at bat *and after* next pitch is thrown (or no protest):
 - Batter after Sam is proper batter.
 - This might skip people in the lineup.



Scenario One:

Sam comes up to bat, realize mistake and put Palmer in batter's box.

Palmer takes the count Sam left off with.

	Line-Up	Inning One	Inning Two
1	Angela	(\Diamond
2	Antonia	K)	\Diamond
3	Lee	(\Diamond
4	Palmer		\Diamond
5	Sam		\Diamond
6	Sammie		\Diamond
7	Ash		\Diamond
8	Kris		\Diamond
9	Lee		\Diamond



Scenario Two:

Sam comes up to bat, Sam reaches first base, defense team protests.

Palmer is out.

All players return that advanced on a played ball. If a player steals, they will retain their steal. Sam is up to bat.

	Line-Up	Inning One	Inning Two
1	Angela	(\Diamond
2	Antonia	*	\Diamond
3	Lee	\(\hat{k}\)	\Diamond
4	Palmer	\Diamond	BOT
5	Sam	$\langle \rangle$	\Diamond
6	Sammie		\Diamond
7	Ash	\supset	\Diamond
8	Kris	\Diamond	\Diamond
9	Lee	\Diamond	\Diamond



Scenario Three:

Sam comes up to bat, Sam reaches first base, no protest and next pitch happens.

Sammie is next legal batter.

Note:

If Sammie had taken Palmer's at bat with no protest, Next legal batter would be Ash

	Line-Up	Inning One	Inning Two
1	Angela	\(\lambda\)	\Diamond
2	Antonia		\Diamond
3	Lee	K	\Diamond
4	Palmer		\Diamond
5	Sam		\bigcirc_{ig}^{5}
6	Sammie		\Diamond
7	Ash		\Diamond
8	Kris		\Diamond
9	Lee		\Diamond





Other Information

TIE GAMES



Little League and below

- 7th Inning will be played normally.
- Starting in the 8th inning and every subsequent half inning, last batter scheduled to bat, will be placed on second base.

Intermediate / Juniors / Seniors

- 8th Inning will be played normally.
- Starting in the 9th inning and every subsequent half inning, last batter scheduled to bat, will be placed on second base.

Substitutes and special pinch runners may be used per previous rules.





Senior Division
Substitutions



SENIOR BASEBALL/SOFTBALL

Substitutions

- Starters may reenter the game only once
- Substitutes may not reenter the game
- •If injury requires a substitute to reenter the game, opposing team selects

Designated Hitters – Must identify at start of game

- Position played is "DH", and entered in the batting order when they will bat
- Person they are the DH for, will be in the 10th spot on line-up

Special Pinch Runners

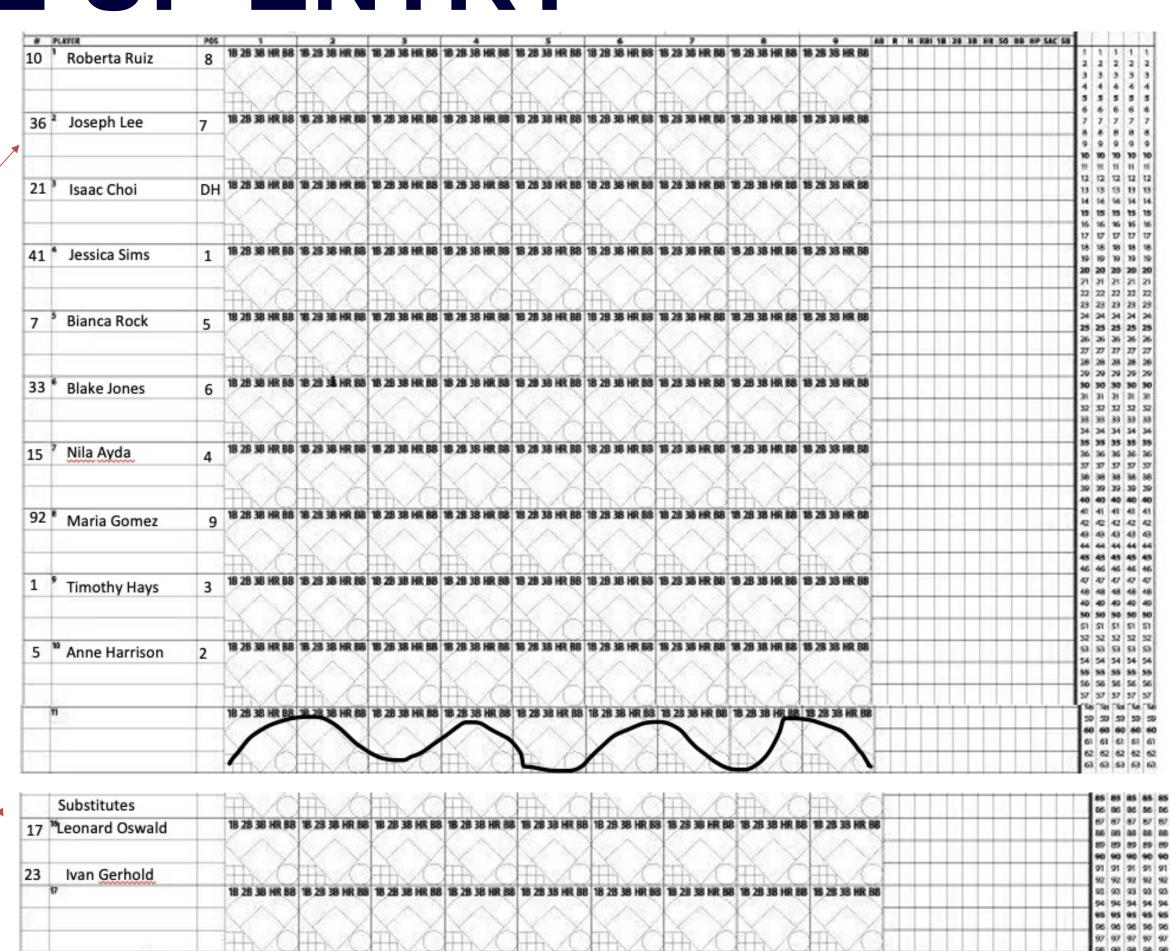
- Player may only be ran for one time in a game
- Only one time per inning
- Only twice per game

Little League Official District Florida 17

SENIOR LINE UP ENTRY

Add starters (9 or 10 players) to correct batting position,

add substitutes to the bottom





SUBSTITUTIONS/RE-ENTRY

All changes will be reported directly to the plate umpire. <u>Do not</u> receive changes directly from manager. The plate umpire will record the changes and then announce those changes to the scorekeeper and opposing manager.

15 Nila Ayda	4	18 25 38 HR 58 16 26 38 HR 56 18 28 38 HR 58	36 36 36 36 36 36
17 Leonard Oswald	9,		37 37 37 37 37 36 36 38 38 38
	3		39 39 39 39 39 40 40 40 40 40
92 Maria Gomez	9	18 28 38 HR 88 18 28 38 HR 88 18 29 38 HR 88 18 28 38 HR 88	41 41 41 41 42 42 42 42 42
	4 3		8 8 8 8 8
			48 48 48 48
1 Timothy Hays	3	18 28 38 HR 88 18 28 38 HR 88 18 29 38 HR 88 18 28 38 HR 88	47 47 47 47 47
, , , , , , , ,			40 40 40 40 40
			50 50 50 50 51 51 51 51

When Nila Ayda reenters the game, Nila must enter the #7 batting spot.

Nila may reenter the game in any legal defensive position (i.e. could reenter as 2nd baseman, shortstop, etc.).

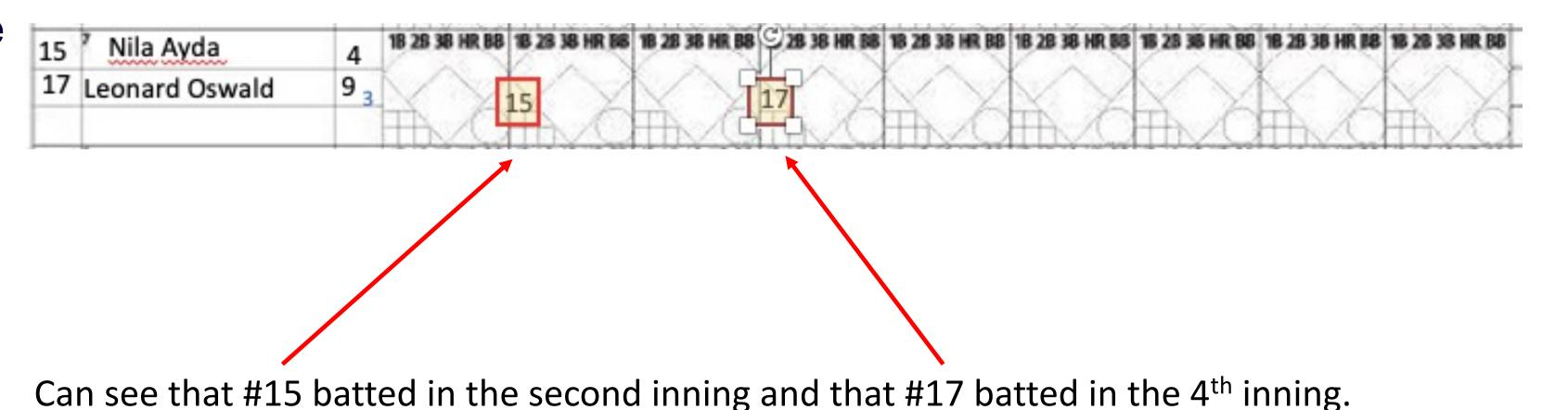
All players are "married" to their batting order, once entered onto that spot in the line-up, may not be put in another place in the batting order.

Note: Unless there are injuries with no substitutes available.



ENTERING SUBSTITUTES – SHOWING THE AT BAT

Use the empty space to write in the batter number shows when they took the at bat.





DESIGNATED HITTER SENIOR LEAGUE

- Must be identified at start of game
 - Designated Hitter (Position of DH)
 - Designee Defense Player (10th spot on line-up)
- Designated hitter may not be put in any other spot in the lineup when substituting
- Designated hitter player and designated defense position player may not be on defense at the same time.



DESIGNATED HITTER SUBSTITUTIONS

-	LAYER	P05
0	Roberta Ruiz	8
36 ²	Joseph Lee	7
21 3	Isaac Choi	DH
11 *	Jessica Sims	1
7 5	Bianca Rock	5
33 *	Blake Jones	6
5	Nila Ayda	4
92 *	Maria Gomez	9
1 *	Timothy Hays	3
5	Anne Harrison	2

	Substitutes	
17	*Leonard Oswald	
23	Ivan Gerhold	

A designated hitter can be for any one defensive player. The player listed in the 10th spot in the line-up is the person being designated hit for.

- If the batter in the DH position, plays defense, you lose the designated hitter and the player in the 10th spot in the line-up goes onto the bench.
- If the team wants the player in the 10th spot in the line-up to bat, you lose the designated hitter, and that player must enter the game in the DH batting order spot, the person who was the designated hitter goes on the bench.

Examples:

- 1. Ivan can sub for Anne as a catcher but can't bat to keep DH.
- 2. Ivan can sub for Isaac but not play defense to keep DH.
- 3. Ivan can sub for Isaac, remove Anne from the game, Ivan can play defense and lose DH.





Special Pinch Runner Seniors Only



SPECIAL PINCH RUNNER

Twice a game but not more than one time per inning, a team may utilize a player who is <u>not</u> in the batting order as a special pinch-runner for any offensive player.

- A player may only be removed for a special pinch-runner one time during a game.
- The player for whom the pinch-runner runs is not subject to removal from the lineup.
- Courtesy runners are not allowed.

Tournament Scorekeepers Clinic

Little League Official District

SPECIAL PINCH RUNNER

The goal is to easily see an inning that already had a SPR (7.14) and a Player that already had a SPR.

Shows 6 batted and an SPR took over at 1st base

12	Lee Roth	3
15	Míchael Macdonald	4
5	Micheal Kai	
6	Bella Smith - SPR#15 T3	2
8	Julío Cardenas	4
7	Isaíah Morrís	3
11	Joe Chung	1
9	Robert Newman	5
5	Thomas Turner	9
2	Eric Gray	7
6	Kyle Lamb	8
	Substitutes	
7	Isaiah Morris	
15	Míchael Macdonald	

Easily shows this person already had a SPR





QUESTIONS



HELPFUL WEBLINKS

For those that would like some basic tutorials of overall scorekeeping, these links are helpful.

- Little League 101
- Alemda Little League Videos
- West Seattle Little League Videos
- Alhambra Little League Videos





Playing Rules and Penalties Appendix

Little League Official District

PLAYING RULES

Foul Ball versus Foul Tip

A foul tip is a batted ball that goes sharp and direct from the bat to the catcher's hands and is legally caught.

This is a strike and the ball is live

A foul ball is a batted ball that does not go straight to the catcher but is in foul territory.

- If a fly ball and caught, ball is live and runners may advance/batter is out
- If not caught, ball is dead
 - Counts as strike if less than 2 strikes on batter
 - Still adds to pitch count even if no strikes can be recorded

Infield Fly

With runners on 1st/2nd base (or bases loaded) with less than 2 outs and fly ball easily caught by *infielder* (Shortstop counts as infielder).

- Batter is out
- Runners may advance at own risk but no "Force" is in effect

Little League Official District

PLAYING RULES

Illegal Bats

The penalty for use of an illegal bat, if discovered before the next player enters the batter's box following the turn at bat of the player who used the illegal bat is:

- The batter is out (NOTE: The manager of the defense may advise the plate umpire of a
 decision to decline this portion of the penalty and accept the play. Such election shall be
 made immediately at the end of the play), and;
- The manager of the team will be ejected from the game, the batter who violated the rule will be ejected from the game, and the offensive team will lose one eligible adult base coach for the duration of the game.

Little League Official District

PLAYING RULES

One Foot in Batter's Box

Penalty

- The umpire shall warn the batter. After one warning on a batter, the umpire shall call a strike. No pitch has to be thrown
- Little League and below: The ball is dead. No runners may advance and does not count in pitch count.
- Intermediate/Junior/Senior Divisions: The ball is live and does not count in pitch count.
- See Tournament Rule 3(a) for complete wording